5.1.4 The institution adopts the following for redressal of student grievances including sexual harassment and ragging cases

GURU GOBIND SINGH COLLEGE FOR WOMEN SECTOR 26, CHANDIGARH - 160019 (Affiliated to Panjab University Chandigarh) (Re-accredited by National Assessment & Accreditation Council, Bangalore)

1. Implementation of guidelines of statutory/regulatory bodies

2. Organisation wide awareness and undertakings on policies with zero tolerance

3. Mechanisms for submission of online/offline students' grievances

4. Timely redressal of the grievances through appropriate committees

ORGANISATION WIDE AWARENESS AND UNDERTAKINGS ON POLICIES WITH ZERO TOLERANCE

File Description	Link
Anti-Ragging Committee	View
Grievance Redressal Cell	View
Internal Complaint Committee	View

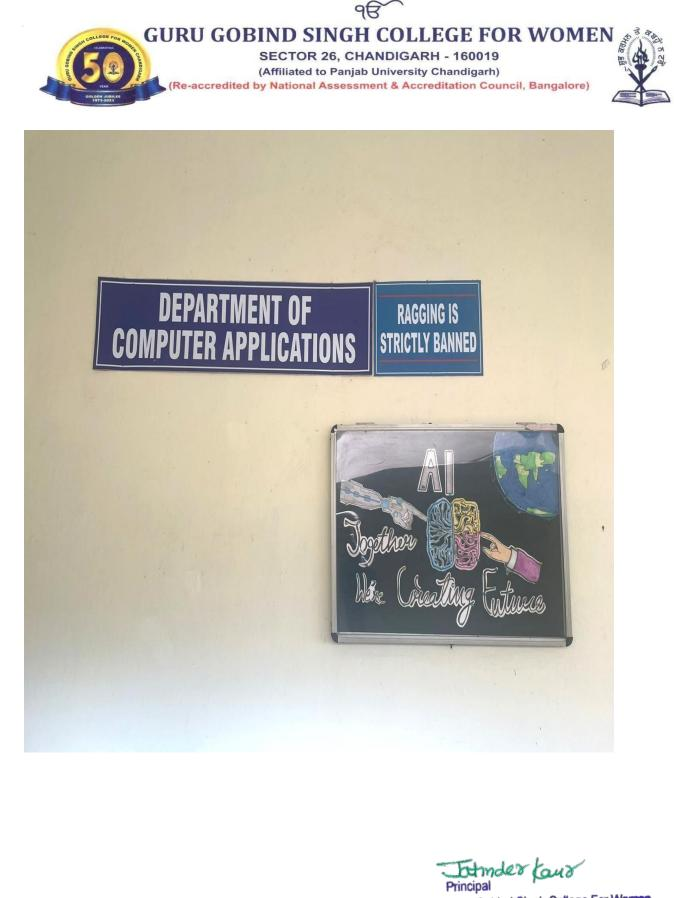
GURU GOBIND SINGH COLLEGE FOR WOMEN SECTOR 26, CHANDIGARH - 160019 (Affiliated to Panjab University Chandigarh) (Re-accredited by National Assessment & Accreditation Council, Bangalore)

ANTI RAGGING CELL



Tetmder Kaur Principal Guru Gobind Singh College For Women

Sector 26, Chandigath

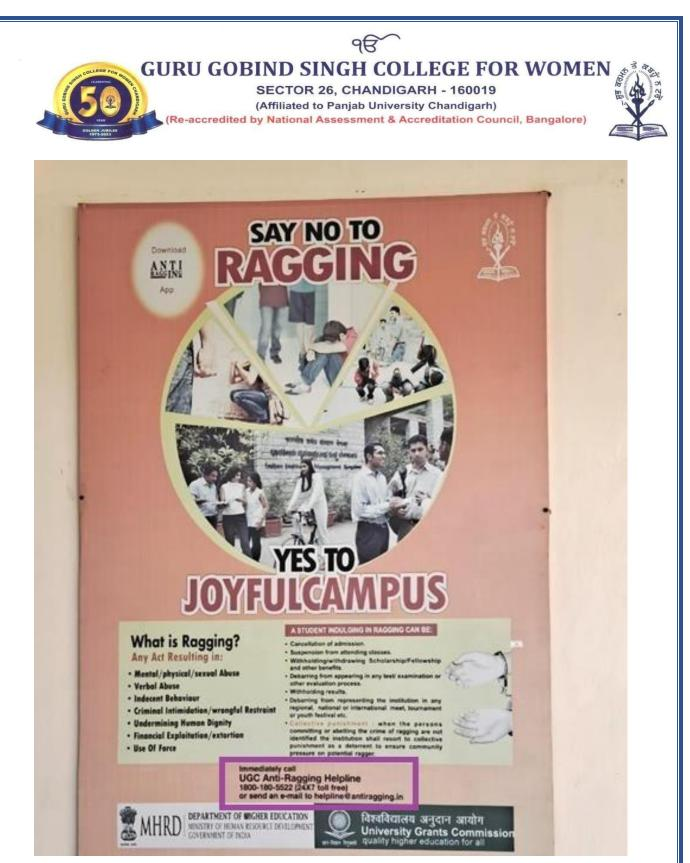


Principal Guru Gobind Singh College For Women Sector 26, Chandigarh




Finder Kaur Principal

Guru Gobind Singh College For Women Sector 26, Chandigarh



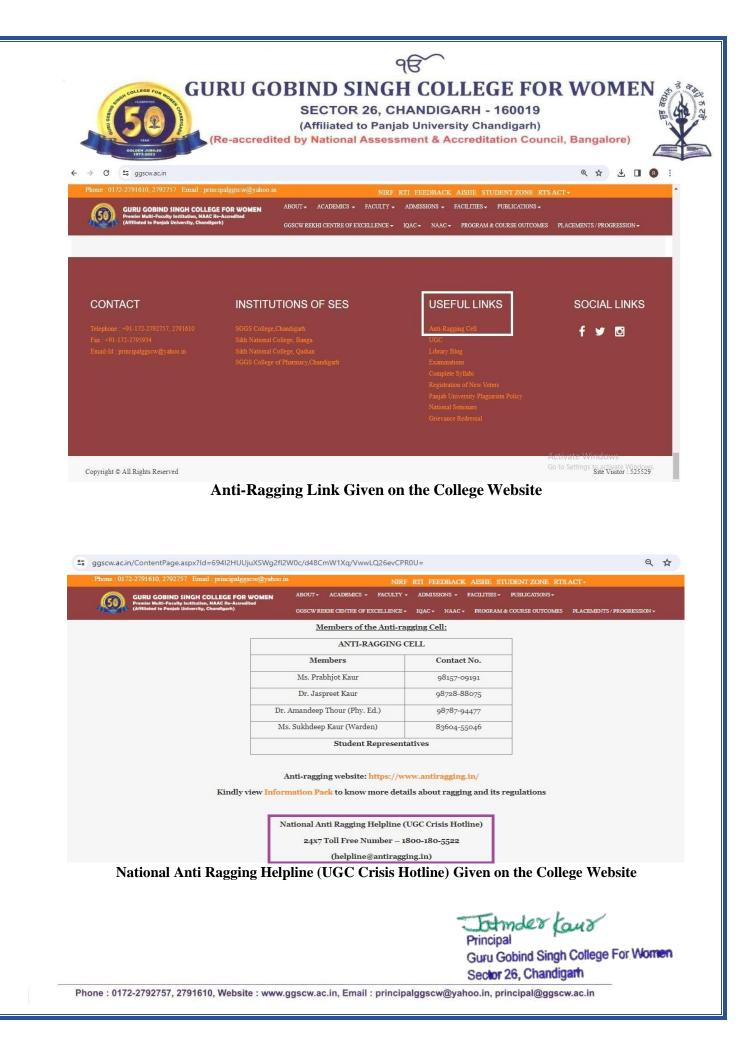
Totmder Kaur Principal

Guru Gobind Singh College For Women Sector 26, Chandigarh





Tetmder Kaur Principal Guru Gobind Singh College For Women Sector 26, Chandigarh



And Colors		J GOBIND SINGH COLLEGE FOR SECTOR 26, CHANDIGARH - 160019 (Affiliated to Panjab University Chandigarh) Accredited by National Assessment & Accreditation Council,	
→ C ºa adr	nission.ggscw.ac.in		☆ ⊻ □ ®
		GH COLLEGE FOR WOMEN itution, NAAC Re-Accredited Helpline No.: 62 Frsity, Chandigarh)	
	User Menu Ad	dmission Portal	
Instructions	for Filling up Admission Form	ADMISSIONS OPEN	
College Pro	spectus	2023-2024	
NEW REGIS	STRATION	(For Ist Year Students Only)	
LOGIN (if Al	lready Registered)	(B.A., MA Eng, MA Eco, M.Com Ist Year Students)	
Change Pas	sword	WELCOME TO	
Change Mol	bile Number	GURU GOBIND SINGH COLLEGE FOR WOMEN	
Admission A	Application Form	(Affiliated to Panjab University, Chandigarh)	
	Application Form Application Form Printing	Arry sound single Callege for Women	Activate Windows 50 to Settings to activate Windows.
Admission A	Application Form Printing	Arry sound single Callege for Women	
Admission A Print Receip	Application Form Printing	ti Ragging helpline number on College Website	
Admission A Print Receip	Application Form Printing tt 	d=54M6VbV9IV8EIIZr9ICgM6AvQ==	50 to Settings to activate Windows. Q 🛧
Admission A Print Receip	Application Form Printing at Application Form Printing The second sec	display="block-state-st	50 to Settings to activate Windows.
Admission A Print Receip	Application Form Printing at Application Form Printing at Annagescw.ac.in/frmContentPage.aspx?to Instructions for Filing up Admission Form College Prospectus NEW REGISTRATION	d=54M6VbV9IV8EIZr9ICgM6AvQ==	50 to Settings to activate Windows. Q 🛧
Admission A Print Receip	Application Form Printing at Application Form Printing The second sec	d=54M6VbV9IV8EIZr9ICgM6AvQ== for Anti-ragging Affidavit: Click here or you can also go to : Click F INSTRUCTIONS TO FILL UP ANTI-RAGGING AFFIDAVIT 1. Go to the Anti-ragging official page.	50 to Settings to activate Windows. Q 🛧
Admission A Print Receip	Application Form Printing t Application Form Printing t An An An An An An An An An	display="block">display=block display=block display=block <t< td=""><td>50 to Settings to activate Windows.</td></t<>	50 to Settings to activate Windows.
Admission A Print Receip	Application Form Printing t Application Form Printing t An constructions for Filling up Admission Form College Prospectus NEW REGISTRATION LOGIN (if Already Registered) Change Password	display="block">display=block display=block display=block display=block display display=block	50 to Settings to activate Windows. Q 🛧
Admission A Print Receip	Application Form Printing t t An an an an an an an an an an a	All of the Anti-ragging official page. 1. So to the Anti-ragging official page. 2. So to the Anti-ragging official page. 3. So to the Anti-ragging official page. 4. So to the Anti-ragging official page. 5. Note down your details (cit on Next for further process and submit the Form after completion. 6. Note down your details. (cit on Next for further process and submit the Form after completion. 7. Note down your details. (cit on Next for further process and submit the Form after completion. 8. Note down your details. (cit on Next for further process and submit the Form after completion. 9. Note down your details. (cit on Next for further process and submit the Form after completion. 9. Note down your details. (cit on Next for further process and submit the Form after completion. 9. Note down your details. (cit on Next for further process and submit the Form after completion. 9. Note down your details. (cit on Next for further process and submit the Form after completion. 9. Note down your details. (cit on Next for further process and submit the Form after completion. 9. Note down your details. (cit on Next for further process and submit the Form after completion. 9. Note down your details. (cit on Next for further process and submit the Form after completion. 9. Note down the Artifugging ofference number in your admission (in application form on STEP 1.	50 to Settings to activate Windows. Q 🛧
Admission A Print Receip	Application Form Printing pt Application Form Printing t Am Am Am Am Am Am Am Am Am	A definition of the same mait to the officia at antizagging@ggexue.ii A definition of the data same mait to the officia at antizagging@ggexue.ii A definition of the same mait to the officia at antizagging@ggexue.ii A definition of the same mait to the officia at antizagging@ggexue.ii A definition of the data same mait to the officia at antizagging@ggexue.ii A definition of the data same mait to the officia at antizagging@ggexue.ii A definition of the data same mait to the officia at antizagging@ggexue.ii A definition of the data same mait to the officia at antizagging@ggexue.ii A definition of the data same mait to the officia at antizagging@ggexue.ii A definition of the data same mait to the officia at antizagging@ggexue.ii A definition of the data data gin it. A definition of the data data data gin it. A definition of the data data data gin it. A definition of the data data data gin it. A definition of the data data gin it. A definition of the data data data data data data data dat	So to Settings to activate Windows:
Admission A Print Receip	Application Form Printing at Application Form Printing at Ann Ann Ann Ann Ann Ann Ann	A d=54M6VbV9IV8EIZr9ICgM6AvQ== Core Anti-ragging Affidavit: Click here or you can also go to : Click F INSTRUCTIONS TO FILL UP ANTI-RAGGING AFFIDAVIT 1. Go to the Anti-ragging official page. 2. Register yourself at the portal 1. Octo the Anti-ragging official page. 2. Not the Anti-ragging official page. 3. Not the Anti-ragging official page. 3. Not the Visual and the portal 3. Not work of the the form after completion. 4. Atten filling up the required details. (click on Next for further process and submit the Form after completion. 4. Atten filling up the required details. (click on text for further process and submit the Form after completion. 5. Overval of the une mail to the office at aftrogging@gocw.acin 6. Write down the Antiragging reference number in your admission application form on STEP 1. 9. Overval of the une mail to the office at aftrogging@gind under the potion form on STEP 1. 9. Write down the Antiragging reference number in your admission application form on STEP 1. 9. Write down the Antiragging reference number in your admission application form on STEP 1. 9. Write down the Antiragging reference number in your admission application form on STEP 1.	So to Settings to activate Windows:
Admission A Print Receip	Application Form Printing at Application Form Printing at Instructions for Filling up Admission Form College Prospectus NEW REGISTRATION LOGIN (if Already Registered) Change Password Change Mabile Number Admission Application Form Admission Application Form Print Receipt	A destant of the Anti-ragging official page. 1 Constant - Anti-ragging official page. 2 Source of the Anti-ragging official page. 2 Note Anti-ragging official page. 3 Note Anti-ragging official page. 3 Note Anti-ragging official page. 4 Note Anti-ragging official Anti-ragging Anti-radia anti-radia page. 4 Note Anti-radia method of the Anti-ragging official page. 4 Note Anti-radia page. 4 Note Anti-radia page. 4 Note Anti-radia page. 4 Note Anti-radia page. 4	So to Settings to activate Windows:
Admission A Print Receip	Application Form Printing at Application Form Printing at Application Form Printing Application Form College Prospectus NEW REGISTRATION LOGIN (if Already Registered) Change Password Change Mobile Number Admission Application Form Admission Application Form Print Receipt Payment Verification Notice Hostel Admission Application Form	A destant of the Anti-ragging official page. 1 Constant - Anti-ragging official page. 2 Source of the Anti-ragging official page. 2 Note Anti-ragging official page. 3 Note Anti-ragging official page. 3 Note Anti-ragging official page. 4 Note Anti-ragging official Anti-ragging Anti-radia anti-radia page. 4 Note Anti-radia method of the Anti-ragging official page. 4 Note Anti-radia page. 4 Note Anti-radia page. 4 Note Anti-radia page. 4 Note Anti-radia page. 4	So to Settings to activate Windows:
Admission A Print Receip	Application Form Printing tt Application Form Printing tt Ann Application Form Printing tt Ann Application Form College Prospectus NEW REGISTRATION LOGIN (if Already Registered) Change Mobile Number Admission Application Form Admission Application Form Payment Verification Notice Payment Verification N	A definition of the Antiragging Affidavite at the Submission form at student portal to complete the Antiragging procession form. 1. College Default Single of the Althaustic monitoring single modern and single portal to complete the Antiragging procession form. 1. Submission for an at student portal single procession form at student portal to complete the Antiragging procession form. 1. Submission for an at student portal single procession form at student portal to complete the Antiragging procession for an at student portal to complete the Antiragging procession form. 1. Submission form at student portal single procession form at student portal to complete the Antiragging procession form. 1. Submission form at student portal single procession form at student portal to complete the Antiragging procession form. 1. Submission form at student portal single procession form at student portal to complete the Antiragging procession form. 1. Submission form at student portal single procession form. 1. Submission form at student portal to complete the Antiragging procession form. 1. Submission form at student portal to complete the Antiragging procession form. 1. Submission form at student portal to complete the Antiragging procession form. 1. Submission form at student portal to complete the Antiragging procession form. 1. Submission form at student portal to complete the Antiragging procession form. 1. Submission form at student portal to complete the Antiragging procession form. 1. Submission form at student portal to complete the Antiragging procession form. 2. Submission form at student portal to complete the Antiragging procession form. 2. Submission form at student portal to complete the Antiragging procession form. 2. Submission form at student portal to complete the Antiragging procession form. 2. Submission form at student portal to complete the Antiragging procession form. 3. Submission form at student portal to complete the Antiragging procesion form at student portal to complete the Antira	So to Settings to activate Windows:
Admission A Print Receip	Application Form Printing tt Application Form Printing tt Ann Application Form Printing tt Ann Application Form College Prospectus NEVY REGISTRATION LOGIN (f Already Registered) Change Possword Change Mobile Number Admission Application Form (Admission Application Form (GSCVW Students only) Payment Verification Anti-Ragging Instructions Atti-Ragging Instructions	A definition of the Antragging Affidavite: Click here or you can also go to : Click F Content of the Antragging Affidavit: Click here or you can also go to : Click F Content of the Antragging Affidavit: Click here or you can also go to : Click F Content of the Antragging Affidavit: Click here or you can also go to : Click F Content of the Antragging Affidavit: Click here or you can also go to : Click F Content of the Antragging Affidavit: Click here or you can also go to : Click F Content or the Antragging Affidavit: Click here or you can also go to : Click F Content or the Antragging Affidavit: Click here or you can also go to : Click F Content or the Antragging Affidavit: Click here or you can also go to : Click F Content or the Antragging Affidavit: Click here or you can also go to : Click F Content or the Antragging Affidavit: Click on Net Content on STFD 1 Content or the Antragging Affidavit from antragging affidavit from on STFD 1 Content or the Antragging Affidavit from Antragging affidavit from ant student portal to complete the Antragging proceed Content or the Antragging Affidavit from Antragging affidavit from ant student portal to complete the Antragging proceed Content or the Antragging Affidavit from Antragging affidavit from ant student portal to complete the Antragging proceed Content or the Antragging Affidavit from Antragging affidavit from ant student portal to complete the Antragging proceed Content or the Antragging Affidavit and algin I Content or the Antragging Affidavit and algin I Content or Click Content De File Dat The Enter OF REGISTRATION ON ANTI-RAGGING PORTAL Content or Click Content Strend File Click EF FOR WOMENE Content or Click Click Content De Strend Content E FOR WOMENE Content or Click Affidavit Strend Bill UNIVERSTIT Content or Antigoting Affidavit Strend Content or Antigoting Affidavit Strend Content or Antigoting Affidavit Strend Content or Antigoting Affidavit Strend Content or Click Affidavit Affi	So to Settings to activate Windows:
Admission A Print Receip	Application Form Printing tt Application Form Printing tt Annoger Application Form Printing tt Annoger Application Form Callege Prospectus NEW REGISTRATION Consert Verification Form (GGSCW Students only) Payment Verification Anti-Raeging Instructions Convert IMAGE to PDF	A defendence of the series of the submission for at student portant of the Antragging Product Single of the Antragging Midavit from antragging Midavit from att student portant on STP1 1. Provend the same mail to the officiant angument of your Admission form at student portant to complete the Antragging proceeding and sign from the Antragging Product Single of the Antragging Midavit from	So to Settings to activate Windows:
Admission A Print Receip	Application Form Printing tt Application Form Printing tt Annoger Application Form Printing tt Annoger Application Form College Prospectus NEW REGISTRATION College Prospectus Net VerGistration Consert Verification Notice Payment Verification Form (GGSCW Students only) Payment Verification Convert IMAGE to PDF Convert IMAGE to PDF Consege Photo/Signature	A de statue de la contra de la	So to Settings to activate Windows. Q 🖈
Admission A Print Receip	Application Form Printing tt Application Form Printing tt Annoger Application Form Printing tt Annoger Application Form Callege Prospectus NEW REGISTRATION Consert Verification Form GGSCW Students only) Payment Verification Anti-Raeging Instructions Convert IMAGE to PDF	A definition of the state of th	So to Settings to activate Windows:

Principal Guru Gobind Singh College For Women Sector 26. Chandigath

GURU GOBIND SINGH COLLEGE FOR WOMEN SECTOR 26, CHANDIGARH - 160019 (Affiliated to Panjab University Chandigarh) (Re-accredited by National Assessment & Accreditation Council, Bangalore)

98



GRIEVANCE REDRESSAL CELL

ORGANISATION WIDE AWARENESS AND UNDERTAKINGS ON POLICIES WITH ZERO TOLERANCE

 Phone:
 0172-2791610, 2792757
 Email:
 principalggscw@yahoo.in
 NIRF
 RTI
 FEEDBACK
 AISHE
 STUDENT ZONE
 RTS ACT+

 Image: Construction of the principal c

STUDENT ZONE

STUDENT LOGIN	CLICK HERE
RESULTS	CLICK HERE
SUBJECT CHANGE FORM	CLICK HERE
STUDENT GRIEVANCE	CLICK HERE
ACADEMIC CALENDAR	CLICK HERE
STUDENT COUNCIL	CLICK HERE

Grievance Redressal Cell link on College Website

Finder Kaur

Guru Gobind Singh College For Women Sector 26. Chandigath



INTERNAL COMPLAINT COMMITTEEE ORGANISATION WIDE AWARENESS AND UNDERTAKINGS ON POLICIES WITH ZERO TOLERANCE

As per the guidelines of UGC and the Hon'ble Supreme Court, an Internal Complaints Committee has been formed in the college. Headed by the Principal, functioning of the Committee involves the complaint procedure to report/ file a complaint. The members of the committee discuss and inquire into the compliant. This Committee works towards creating a healthy, respectful and congenial atmosphere in the College.

Etmder Kaur Principal

Guru Gobind Singh College For Women Sector 26, Chandigarh

GURU GOBIND SINGH COLLEGE FOR WOMEN

98

SECTOR 26, CHANDIGARH - 160019 (Affiliated to Panjab University Chandigarh) (Re-accredited by National Assessment & Accreditation Council, Bangalore)



Display Boards in College Campus

Etmder Kaur Principal

Guru Gobind Singh College For Women Sector 26, Chandigath